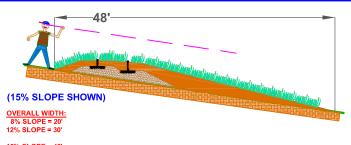



**ALTERNATE DRIP DISPERSAL SYSTEM, SHOWN ON GENTLE SLOPES TUBING INSTALLED 6" - 12" BELOW SURFACE.** 

0 - 25% SLOPES

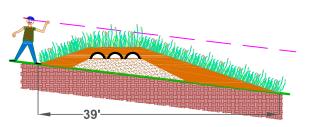


**ALTERNATE ELJEN GSF® SYSTEM** 0 - 15% SLOPES




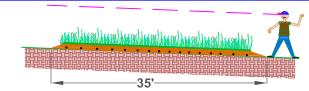
0 - 12% SLOPES

**LEACHING CHAMBERS MAY BE USED IN** AT-GRADE BEDS.



**ALTERNATE LEACHING CHAMBERS, 40% SIZE REDUCTION** 





Some system components require more frequent maintenance. Refer to manufacturers' requirements

Ε

**TUBING INSTALLED ON THE SURFACE AND COVERED WITH TOPSOIL** (FOR STONY SURFACES OR SHALLOW ROCK).

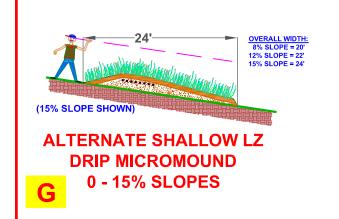
ALTERNATE SURFACE INSTALL DRIP DISPERSAL SYSTEM 0 - 25% SLOPES

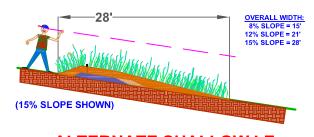
SOIL SCIENTIST REPORT REQUIRED. NO PERC TEST. **ALTERNATE ONLOT ABSORPTION AREA** TYPES, COMPARED WITH ELEVATED SAND Min. vertical distance of 14 inches between drip tubing and SHWT And 20 inches between drip tubing and rock. MOUND BEDS (min/inch) Dosed Tank Equiv. Tank Chambers Conventional Elevated Sand Mound Bed (ESMB) 0 - 12 3 to 180 X 3 to 180 Optional 1/3 Reduction for Perc Rate of 3 - 45 mpi: ATU replaces septic tank. Eljen GSF® System >= 20" to LZ rin Dispersal, Secondary (ATU X NOTE 1: UV DISINFECTION FOR SHALLOW LZ SYSTEMS IS OPTIONAL NOTE 2: "ADVANCED" TREATMENTS INCLUDE:

PremierTech Aqua Coco/Peat Biofilte

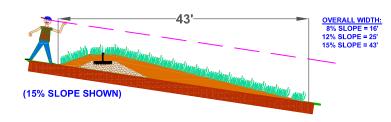
Norweco Singulair 960 & Hydro Kinetic Bio-Film Reactor (HKBFR) COPYRIGHT © 2020 SOIL SERVICES COMPANY, INC. (printed Feb 2020) Orenco AdvanTex

10" - 19" TO SHWT, >16" TO ROCK OPTIONS





**ALTERNATE SHALLOW LZ AT-GRADE BED** 0 - 15% SLOPES



**ALTERNATE SHALLOW LZ ELJEN GSF® SYSTEM** 0 - 15% SLOPES



### **Mountain Wastewater Management**

SALES, SUPPORT, & SERVICE 570-896-0262

Typical sizes shown. Not to scale.



**LEGEND** 

#### **ALTERNATE SEWAGE SYSTEM DESIGN CHOICES in Pennsylvania 2020**



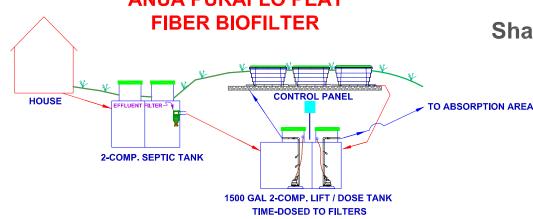
5804 ROUTE 87 **FORKSVILLE, PA 18616** PHONE: 570-896-0055

www.SoilServicesCompany.com COPYRIGHT © 2020 SOIL SERVICES COMPANY, INC.

## **Advanced Pre-Treatment Options for**

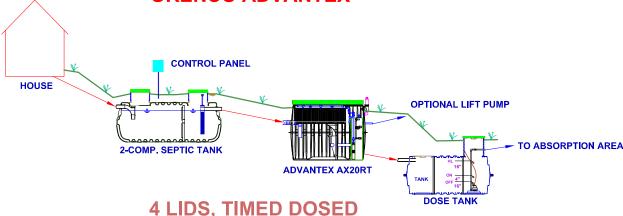
# **ANUA PURAFLO PEAT**

**At-Grade Absorption Areas Shallow Limiting Zone At-Grade Absorption Areas** 



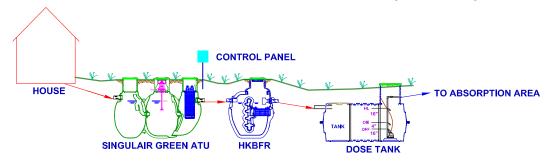
7 LIDS, TIMED DOSED **Annual O&M** 

### **ORENCO ADVANTEX**



**Bi-Annual O&M** 

**NORWECO SINGULAIR GREEN 960 & HYDROKINETIC BIO-FILM REACTOR (HK-BFR)** 



**5 LIDS, DEMAND DOSED Bi-Annual O&M** 

## PREMIERTECH AQUA ECOFLO BIOFILTER **PACK UNIT \***

PREMIERTECH AQUA ECOFLO BIOFILTER

**GRAVITY FLOW-THROUGH** 

**ECOFLO BIOFILTER** 

**5 LIDS, DEMAND DOSED** 

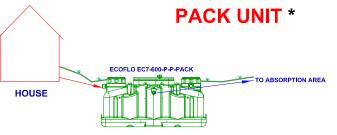
**Annual O&M** 

**OPTIONAL LIFT OR DOSE PUMP** 

ABSORPTION AREA

HOUSE

2-COMP. SEPTIC TANK



3 LIDs, DEMAND DOSED **Annual O&M** 

\* An additional pump and pump tank may be required to meet dosing requirements.



All options can be used for Small Flow Treatment Facility (SFTF - "Stream Discharge") with Disinfection